



Empowering you to do your best.

We believe in moving the dental community forward.

We believe that simplicity is elegant, knowledge is imperative, and deep understanding is the foundation of all we do.

We believe in innovation. Work-life comfort. And the right to excess energy at the end of the day.

At A-dec®, we believe in empowering dentists to focus on what truly matters most: your patients.





EXPERIENCE THE NEW A-DEC 500.



A legend, redefined.

In a world of complex technology and noise, we bring you intelligent simplicity and infallible peace of mind. Designed to function holistically and intuitively, the new A-dec 500 quietly slips into the background, reacting to your every move, without pause. Experience the next level A-dec 500.

OPTIMAL ACCESS Get in close and position everything you need within reach. **FLEXIBLE INTEGRATION** What you need today, with a flexible design that lets you configure the clinical instruments you choose.

INTELLIGENT CONTROL Customizable and easy to navigate. Add additional instruments now or later. You're in control.

SUPERIOR CARE Comfort and stability add up to a superior patient experience.



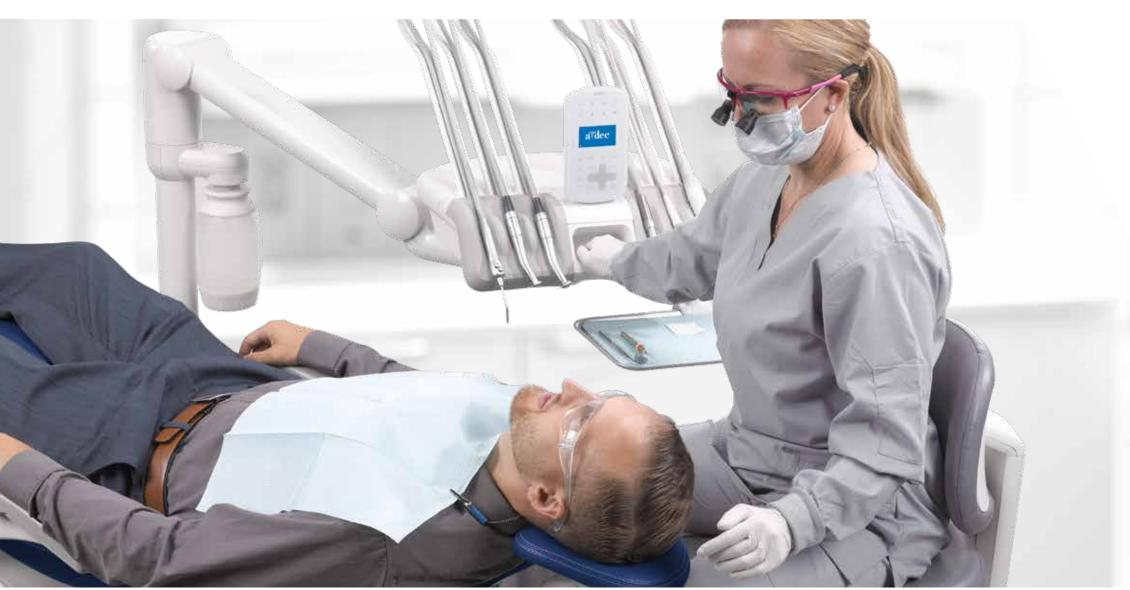


OPTIMAL ACCESS.

Perfect proximity.

Everything you need is easy to position

EFFORTLESS ADJUSTMENTS.



The freedom to focus.

It's true. You can activate, deactivate, position and place your instruments without looking away from your procedure, and without a conscious thought. We've worked hard to keep the equipment and technology simple to maintain your confidence in front of patients.

POSITIVE POSITIONING Smoothly and precisely situate the delivery where you want it, and count on it to stay.

ONE-HANDED ADJUSTMENTS Effortlessly position the delivery system with one hand—or finger if you'd like.

AMBIDEXTROUS DELIVERY Go from left- to right-handed delivery in seconds. The centrally located handle and screen are reachable and visible from either side.

DELUXE PLUS TOUCHPAD Dynamically displays only the function you are in, for uncomplicated ease of use.

AUTOMATIC BRAKING Grasp the handle and the flexarm brake automatically releases. We call it capacitive activation, but you'll just call it effortless.









[02] EXPERIENCE FLEXIBLE INTEGRATION.

Forward-thinking design.

A-dec products are engineered to last, but echnology is ever-changing. With a flexible, forward-thinking design, the A-dec 500 perfects your practice today—and grows with it tomorrow.

SKILLFULL MOVEMENTS.

44

I love this delivery system!
It moves effortlessly, feels
weightless in my hand, and the
integrated technology makes
it efficient and easy to use.

MEGAN NEVILLS, DMD ALOHA, OR



Empowered choice.

We worked diligently to ensure that the new A-dec 500 delivery system integrates with most clinical devices, so you can work with the instruments you choose. Even if your future practice goals evolve, you have the option to reconfigure your delivery and embrace new capabilities.

CUSTOMIZABLE PLACEMENT With six positions on the control head, you can integrate practically any combination you dream up: from cameras and scalers to curing lights and electric motors.

ADJUSTABLE HANDPIECE HOLDERS Each position is movable, so you can tilt the handpieces downward to easily grip when in use, and return upright for safety when they're not.







EXPERIENCE INTELLIGENT CONTROL.

Predictable and intuitive.

It's unspoken, but you feel it. That "at ease" reassurance of knowing that your equipment is predictable, responsive and intuitive, complementing your every skillful movement. So, you can focus on what matters most: your patient.

INSPIRED CONFIDENCE.



Unassumingly responsive.

Built-in details and holistic control let you seamlessly access, activate and deactivate your clinical instruments and devices without giving it a conscious thought. The equipment disappears, in essence, allowing you to focus on dentistry.

INTELLIGENT SCREEN Visual, iconic controls display only the settings you need. **AUTOMATED ACTIVATION** Screen readout activates when you pick up

LED COOLANT INDICATOR Lights up when a handpiece is lifted out of the holder, so you can make adjustments without second guessing.

DUAL OPERATOR SETTINGS Access your personalized settings on shared equipment with a single touch.







Sleek, yet supportive.

Gentle, supportive comfort puts your patients at ease for a positive experience that sets you apart.

CONSISTENT COMFORT.



Whole body support.

Is comfort a feeling or a science? It's both. By reducing pressure points and streamlining support through scientific pressure mapping, the A-dec 500 ensures patient comfort during procedures. And when your patient is relaxed, so are you.

DUAL-ARTICULATING GLIDING HEADREST Adjust to your patient for consistent support.

SLEEK BACKREST There is a purpose behind the flexible thin back. The stingray shape reflects the anatomy of the patient's body, offering full support while leaving you space to move in close.

SECURE ARMRESTS Support patient weight when they need it, and move out of the way when they don't.

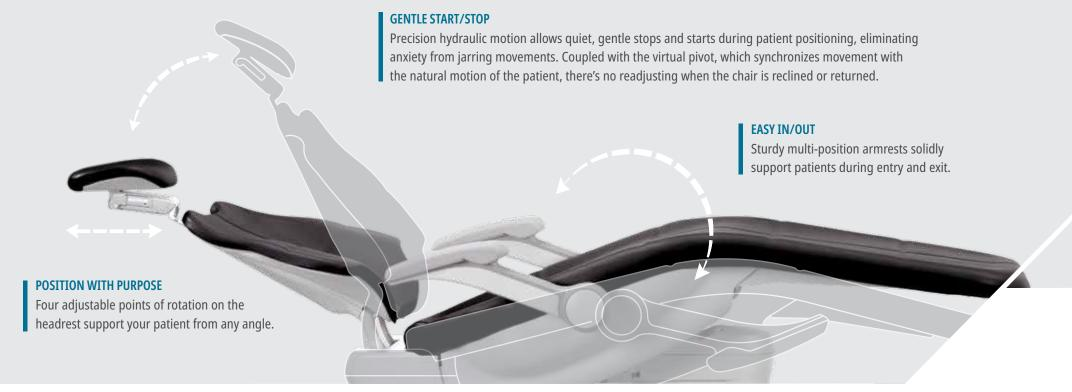
TOEBOARD TILT When the chair reclines, the toeboard imperceptibly raises a full 9" for a gentle cradling effect. All your patient feels is relaxed.



ATTENTIVE DESIGN.

INSTANT COMFORT


Getting comfortable in the chair isn't the patient's responsibility. It's ours. So we designed it to support your patient's entire body from the moment they sit down.





BALANCED STABILITY

Arms balance tubing weight so you can effortlessly move handpieces without tugging or fatiguing your wrists.





RIGID STRUCTURE

Solid structure reduces movement-related vibrations for you and your patient.








Tailored individuality.

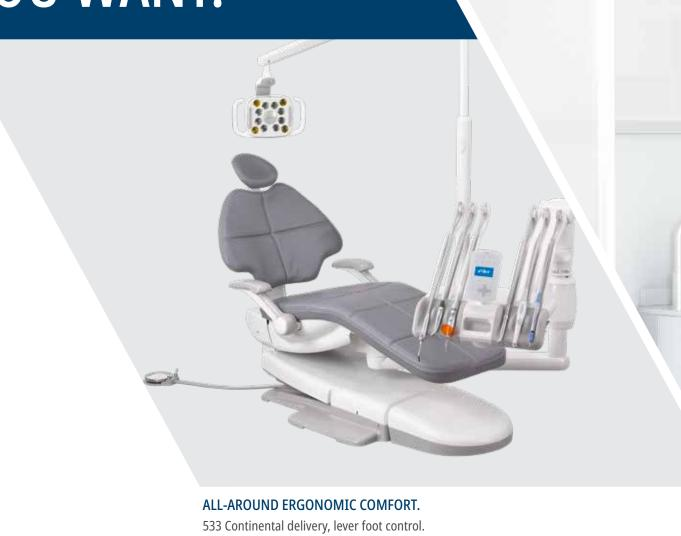
Color and style, delivery options, foot controls and instruments. You deserve to work your way, right down to the last stitch. At A-dec, we believe in choice.



WORK THE WAY YOU WANT.

Delivery options for the way you practice.

There are three sides to this equation: you, your dental team, and your patients. A-dec gives you options to choose a setup that works the way you do, while offering comfort and reassurance for your patients. Isn't that what we all want?







OUT OF SIGHT, OUT OF MIND.

541 12 o'clock delivery, A-dec Inspire® 591 treatment console.

INTEGRATED AND STREAMLINED.

532 Traditional delivery, lever foot control, 572L LED light.







FLEXIBLE OPTIONS.



We believe in choice.

Since no two doctors are exactly the same, our equipment options let you customize the most efficient setup for you and your team.



SPECIFICATIONS AND DETAILS.

A-dec 511 Dental Chair				
Base height range	Low point: 13.5" (343 mm), High point: 31.5" (800 mm)			
Backrest	Ultra-thin 1.25" (32 mm) flexible backrest* (*Based on formed upholstery)			
Headrest	Dual-articulating gliding headrest, lever release			
Armrests	2-position armrests			
Chair swivel	60° (30° each side of center)			
Power supply	300-watt			
Chair control	Touchpad on delivery system or foot switch			
Lift system	Soft start/stop hydraulic drive			
Mount style	Radius left/right			
Upholstery options	Sewn or formed			
UL load rating	on UL rated to 500 lb (227 kg) maximum patient load (load rating is based on UL requirement of 4X (2000 lb/907 kg) overload static testing)			

A-dec 461 Support Center				
	Standard	Optional		
Cuspidor (with programmable cup fill and bowl rinse timer)	Vitreous china			
Cuspidor rotation	± 45°			
Water system	None	2-liter bottle		
Accommodates amalgam separator		Yes (amalgam separator or water bottle)		
Mount style	Rear left/right hub mount			
Light/monitor mount	No	No		

A-dec 500 LED Dental Light			
Color temperature	5,000K		
Light pattern	3.8" x 5.7" at 27.6" focal distance (95 mm x 145 mm at 700 mm)		
Light intensity (mode selection)	Low: 15,000 lux (1394 fc) Medium: 25,000 lux (2323 fc) High: 30,000 lux (2787 fc) Cure-safe: 23,000 lux (2137 fc) yellow light		
BTUs per hour	77		
Power consumption	22-watt		
Light control	Touchpad, local control, or automatic on/off via chair presets		
Light source life expectancy	>40,000 hours		

A-dec 482 Monitor Mount		
Tilt style	Floating	
Maximum flat-panel monitor weight	20 lbs (9 kg)	
Monitor mount tilt	±45°	
Mount location	Light post	

Delivery Systems						
	500 Radius	500 Radius		500 12 O'Clock		
Models	A-dec 532 Traditional A-dec 533 Contin	A-dec 532 Traditional A-dec 533 Continental		A-dec 541 12 o'clock duo		
	Standard	Option	Standard	Option		
Touchpad	Deluxe Plus	N/A	Deluxe Plus	Standard, none		
Foot control	Wet/dry disc with chip blower	Lever Style	Wet/dry disc with chip blower	Lever		
Left/right conversion	Yes	N/A	Yes			
Handpiece holder positions	Traditional - 5 + syringe Continental - 5 + syringe		Traditional - 4 + syringe			
Handpiece tubing	Silicone		Silicone			
Intraoral light source	Quad-volt		Quad-volt			
Arm system	Positive positioning, balanced flexarm with air brake		Manual height adjustment			
Mount options	A-dec 511		Preference Collection A-dec Inspire, stand-alone			
Brake handles	N/A		None			
Water system	2-liter bottle		2-liter bottle			
Integration	15' (4.5 m) USB 2.0 cable / up to 6 control modules	Powered USB hub	15' (4.5 m) USB 2.0 cable / up to 5 control modules	Powered USB hub		

	551 Assistant's Instrumentation		541 12 O'Clock Duo System		545 12 O'Clock Assistant's Instrumentation	
	Standard	Option	Standard	Option	Standard	Option
Air/water syringe	Quick-disconnect (QD) syringe	Warm water QD syringe	QD syringe	Warm water QD syringe	QD syringe	Warm water QD syringe
Touchpad	Standard touchpad		None	Standard touchpad	None	Standard touchpad
Vacuum instruments	EasyFlex tubing 1 x saliva ejector (SE) 1 x high volume evacuation (HVE)	HVE, dual turret	1 x saliva ejector (SE) 1 x high volume evacuation (HVE)	HVE, dual turret	1 x saliva ejector (SE) 1 x high volume evacuation (HVE)	HVE, dual turret
Vacuum tubing	EasyFlex		EasyFlex		EasyFlex	
Positioning	Horizontal adjustment	Horizontal and vertical adjustments	Manual vertical adjustment		Manual vertical adjustment	

Cabinet or floor mount

SPECIFICATIONS
A-dec 500 system

Mount location

Chair back mount

Assistant's Instruments

30

Cabinet or floor mount

A legend, realer lineal

A-dec Headquarters

2601 Crestview Drive Newberg, Oregon 97132 USA

P: 1.800.547.1883 within USA/CAN

P: +1.503.538.7478 outside USA/CAN

F: +1.503.538.0276

a-dec.com

A-dec Australia

P: 1.800.225.010 within AUS

P: +61.(0)2.8332.4000 outside AUS

australia.a-dec.com

A-dec China

P: 400.600.5434 within CN

P: +86.571.89026088 outside CN

china.a-dec.com

A-dec United Kingdom

P: 0800.233285 within UK

P: +44.(0).24.7635.0901 outside UK

unitedkingdom.a-dec.com





All trademarks in this document are subject to the trademark rights of A-dec, its affiliates, and their collective suppliers in the United States and foreign countries.

©2021 A-dec, Inc. All rights reserved. 85.0850.00/05-21/Rev B